


serving calgary and area REALTORS®

MONTHLY STATISTICS PACKAGE


Calgary Region

March 2021







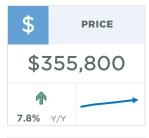


Airdrie



Strong sales activity continued into March. New listings also rose, but it was not enough to cause any significant shift in inventory and the months of supply fell to just over one month.

The low levels of supply relative to demand have been persistent in this market since the second half of 2020, causing steady gains in prices. As of March, the benchmark price was \$355,800, an increase from last month and nearly eight per cent higher than last year's levels.









Cochrane



Cochrane reached a record high level of sales and new listings in March. The increase in new listings likely contributed to some of the sales gains and was high enough to support some monthly gains in inventory. However, inventories remained low relative to what we traditionally see at this time of year and the months of supply dropped to levels not seen since 2006.

Persistent sellers' market conditions supported further price gains in March, as the benchmark price rose to \$423,800, nearly five per cent higher than last year's levels.









Okotoks



New listings in this market continue to trend up from the lower levels recorded at the end of last year. However, the gains this month were accompanied by strong sales growth, pushing the sales-to-new-listings ratio back over 90 per cent. Inventories remain exceptionally low for March and the months of supply eased to just over one month. These exceptionally tight conditions have supported further price gains this month. The benchmark price trended up over last month and currently sits over seven per cent higher than March 2020 figures.

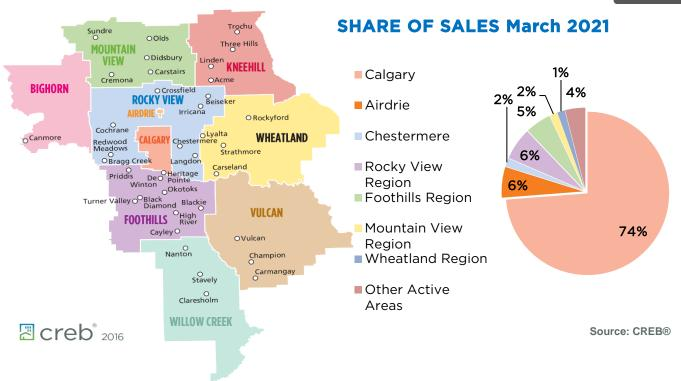










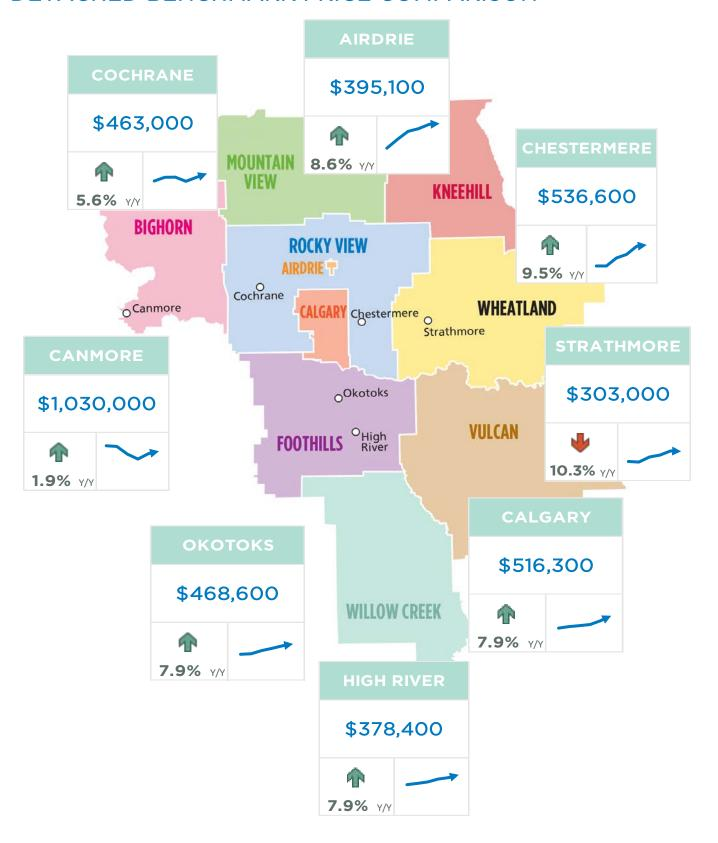


March 2021	Sales	New Listings	Sales to New Listings Ratio	Inventory	Months of Supply	Benchmark Price	Average Price	Median Price
City of Calgary	2,903	4,437	65%	5,416	1.87	441,900	505,452	459,900
Airdrie	239	301	79%	306	1.28	355,800	412,939	407,500
Chestermere	65	80	81%	112	1.72	515,900	606,614	538,786
Rocky View Region	250	348	72%	521	2.08	528,100	664,679	520,000
Foothills Region	201	241	83%	328	1.63	414,300	593,897	482,500
Mountain View Region	61	102	60%	205	3.36	312,700	443,091	379,400
Kneehill Region	14	26	54%	73	5.21	167,800	222,107	221,000
Wheatland Region	59	78	76%	137	2.32	290,700	337,169	335,000
Willow Creek Region	27	30	90%	80	2.96	244,900	277,696	228,500
Vulcan Region	11	17	65%	44	4.00	223,400	245,427	205,000
Bighorn Region	105	98	107%	126	1.20	808,600	807,465	668,050
YEAR-TO-DATE 2021	Sales	New Listings	Sales to New Listings Ratio	Inventory	Months of Supply	Benchmark Price	Average Price	Median Price
City of Calgary	5,945	9,538	62%	4,658	2.35	432,333	492,763	445,000
Airdrie	504	677	74%	278	1.66	352,500	402,377	397,500
Chestermere	124							
	124	184	67%	107	2.60	509,900	577,255	532,500
Rocky View Region	534	184 768	70%	107 479	2.60 2.69	509,900 517,400	577,255 634,807	532,500 488,000
								· ·
Foothills Region	534	768	70%	479	2.69	517,400	634,807	488,000
Foothills Region Mountain View Region	534 406	768 546	70% 74%	479 306	2.69	517,400 406,000	634,807 582,564	488,000 488,500
Foothills Region Mountain View Region Kneehill Region	534 406 143	768 546 227	70% 74% 63%	479 306 187	2.69 2.26 3.92	517,400 406,000 309,100	634,807 582,564 412,182	488,000 488,500 359,500
Foothills Region Mountain View Region Kneehill Region Wheatland Region	534 406 143 34	768 546 227 53	70% 74% 63% 64%	479 306 187 66	2.69 2.26 3.92 5.85	517,400 406,000 309,100 165,133	634,807 582,564 412,182 243,399	488,000 488,500 359,500 215,000
Rocky View Region Foothills Region Mountain View Region Kneehill Region Wheatland Region Willow Creek Region Vulcan Region	534 406 143 34 120	768 546 227 53 163	70% 74% 63% 64% 74%	479 306 187 66 135	2.69 2.26 3.92 5.85 3.38	517,400 406,000 309,100 165,133 285,133	634,807 582,564 412,182 243,399 351,793	488,000 488,500 359,500 215,000 345,000





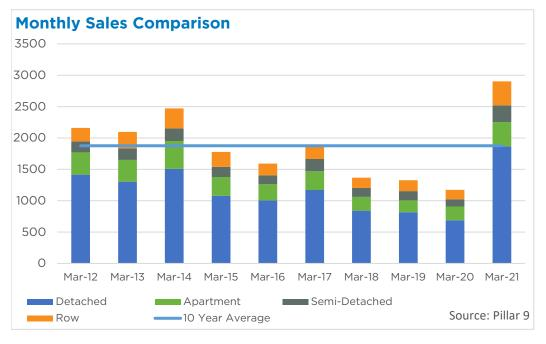
DETACHED BENCHMARK PRICE COMPARISON







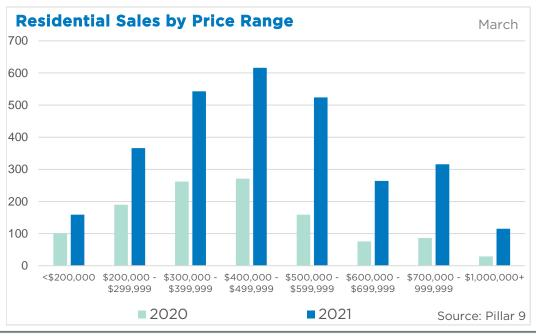
March 2021 Calgary











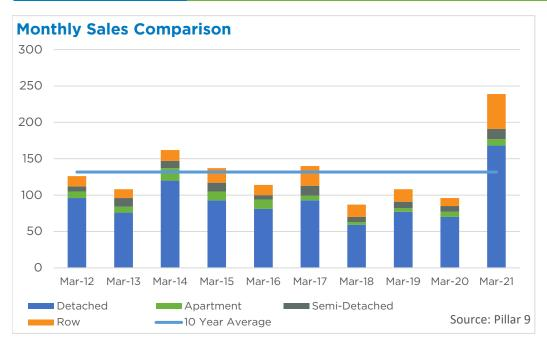








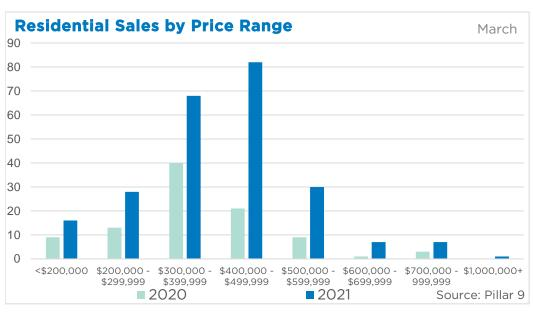
Airdrie









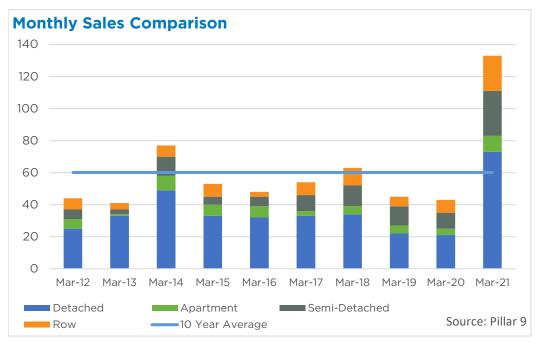








Cochrane

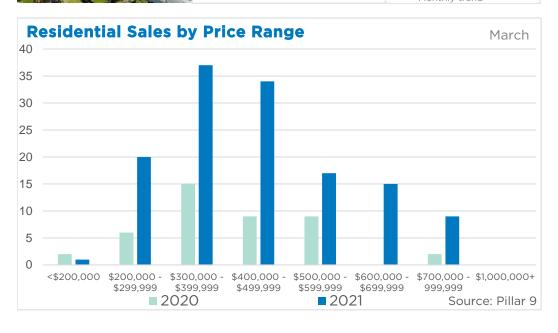




















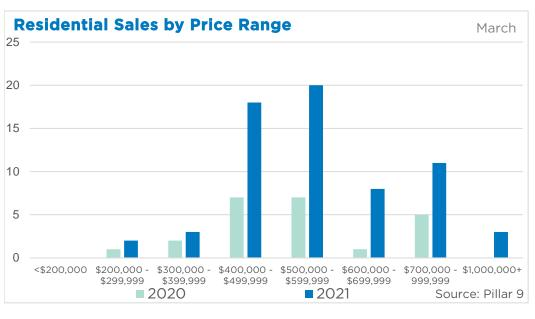
Chestermere









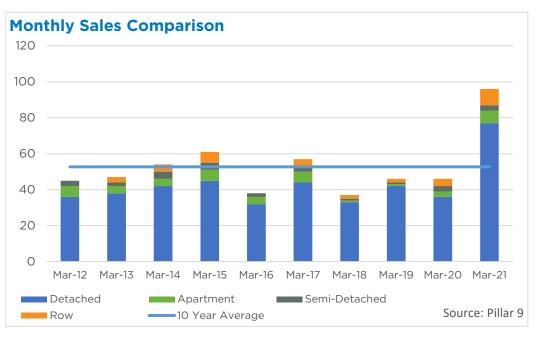








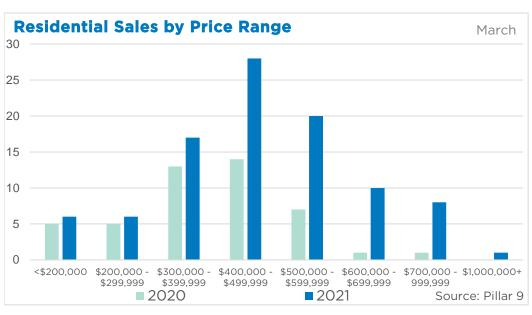
Okotoks











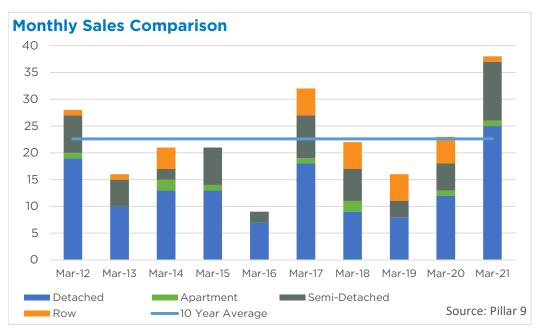









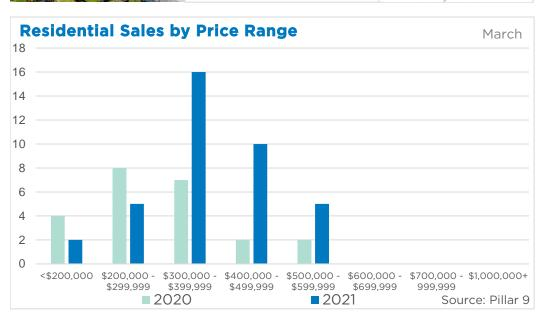
High River











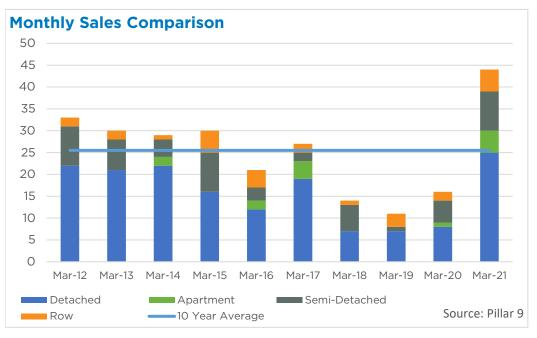








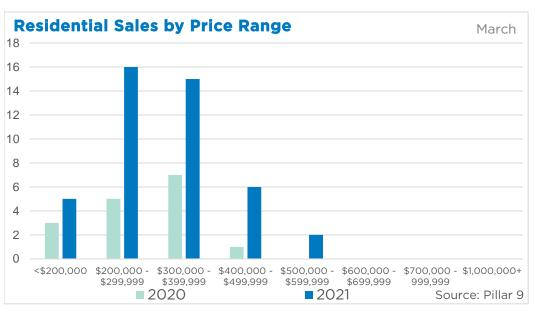
Strathmore

















Canmore

